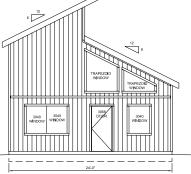
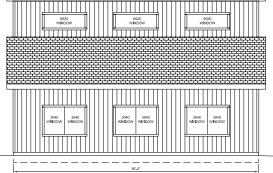
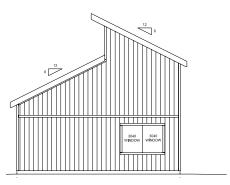
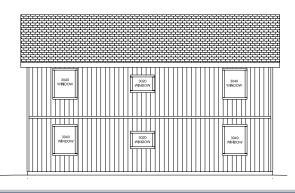
Cabin Shells The Yukon 1,263 sq ft | 1.5 Story 2 or 3 Bedrooms 2 Bathrooms









Effective June 2014







Cabin Shells Options Pricing

Description	Retail	UoM
Deck		
Wood Floor - Exterior 2x6 Pressure Treated Decking	\$11.25	Sq Ft
Redwood/Cedar decking upgrade	\$7.00	Sq Ft
Composite decking upgrade	\$15.00	Sq Ft
Deck stairs - 4' wide and up to 4 steps max	\$750.00	Ea
Deck railing	\$17.00	Ln Ft
Roof		
Porch Roof (with valleys)	\$30.00	Sq Ft
Porch Roof / Additional finished overhang attached to walls (without valleys)	\$25.00	Sq Ft
Enclosed Bump Out (includes additional interior flooring)	\$46.00	Sq Ft
Dutch Gable Roof Framing	\$15.00	Sq Ft
Dormer - Gable or Flat roof	\$500.00	Ln Ft
Standing Seam Metal Roof - Ranch Roof Style	\$3.25	Sq Ft Roof
Standing Seam Metal Roof - Barn Roof Style	\$4.00	Sq Ft Roof
Siding / Exterior Wall Framing		
Hardie Plank Lap Siding w/Hardie Trim (Will Increase Paint Cost)	\$4.75	Sq Ft Wall
Hardie Panel Siding w/Hardie Trim	\$4.00	Sq Ft Wall
Spruce/Pine Lap Siding w/Rough Sawn Trim (Stain/Sealant will Increase cost)	\$5.00	Sq Ft Wall
Cedar Lap Siding w/Rough Sawn Trim (Stain/Sealant will Increase cost)	\$8.50	Sq Ft Wall
Spruce/Pine Half Log siding w/Rough Sawn Trim (Stain/Sealant will Increase cost)	\$5.75	Sq Ft Wall
2x4 exterior wall framing Downgrade	(\$8.00)	Ln Ft
Windows		
3030 Single Hung / Insulated / Vinyl / Energy-Rated	\$329.00	Ea
3040 Single Hung / Insulated / Vinyl / Energy-Rated	\$427.00	Ea
6040 Double Hung / Insulated / Vinyl / Energy-Rated	\$894.00	Ea
9040 Triple Hung / Insulated / Vinyl / Energy-Rated	\$1,375.00	Ea
3020 Slider / Insulated / Obscure Glass (bathroom) / Vinyl / Energy-Rated	\$303.00	Ea
3020 Slider / Insulated / Vinyl / Energy-Rated	\$303.00	Ea
3020 Fixed - Non operable / Insulated / Vinyl / Energy-Rated	\$303.00	Ea
6020 Fixed - Non operable / Insulated / Vinyl / Energy-Rated	\$413.00	Ea
Clerestory Trapezoid - Smaller of 2 shown	\$826.00	Ea
Clerestory Trapezoid - Larger of 2 shown	\$1,029.00	Ea
Interior		
Additional Interior walls - unfinished 2x4	\$10.00	Ln Ft
Additional interior rough openings	\$35.00	Ea
Interior first story wood subfloor downgrade (for concrete slab foundation)	(\$6.00)	Sq Ft



Cabin Shells Popular Options

Customers looking to add personal touches to their TUFF SHED cabin shells can choose from a variety of upgrades. Ask your local TUFF SHED sales professional about popular cabin shell upgrades in your area.



Interior Wall Framing

TUFF SHED cabin shells come with a set amount of unfinished interior wall framing, which varies by building model. Customers wanting to change the interior floor plan can add or subtract interior wall framing.



Dormers

On cabin shells with second floor space, dormers add curb appeal, usable space and natural light. Choose from flat roof dormers (top) or gable roof dormers (bottom).

Paint / Stain

Add color and protection by having TUFF SHED paint or stain the exterior of your building. Published paint prices are for two coats of quality Glidden Professional latex paint on our standard LP SmartSide™ Siding and Trim Boards. See sales person for quote on alternative coatings and sidings.





Siding

TUFF SHED cabin shells come standard with LP SmartSide™ vertical groove siding and trim boards. Change the look of any cabin shell with a variety of siding options, such as cedar lap siding, split log, cement board, board and batten, etc. Published paint prices on cabin shells assume TUFF SHED standard siding. See sales person for details on siding and corresponding paint/stain options.

Cedar Lap Siding

Split Log Siding





Roof Type, Pitch and Overhangs TUFF SHED cabin shells come standard with Owens Corning dimensional shingles. Popular roofing upgrades on cabin shells include standing seam metal roof (shown here), steeper roof pitches, or custom overhangs (eaves).



9-lite door



4-lite door





15-lite door

Entry Door Upgrades

Make a statement with entry doors, upgrading the standard steel six panel door to a custom configuration like any of the doors shown here.



Uncovered Deck

Covered Deck

Deck/Porch Roof/Railing/Stairs

Create outdoor living space by adding uncovered deck, or covered porch roof to your TUFF SHED cabin shell.



Single Hung

Trapezoid

Small Transom

Windows

TUFF SHED cabin shells include insulated vinyl windows as shown per model layout. Other window sizes and designs can be easily added.



Bump Out Add interior and exterior dimension to a cabin shell with a small bump out. These are typically designed to incorporate windows or doors.



Cabin Shells Foundation Types

SIDING

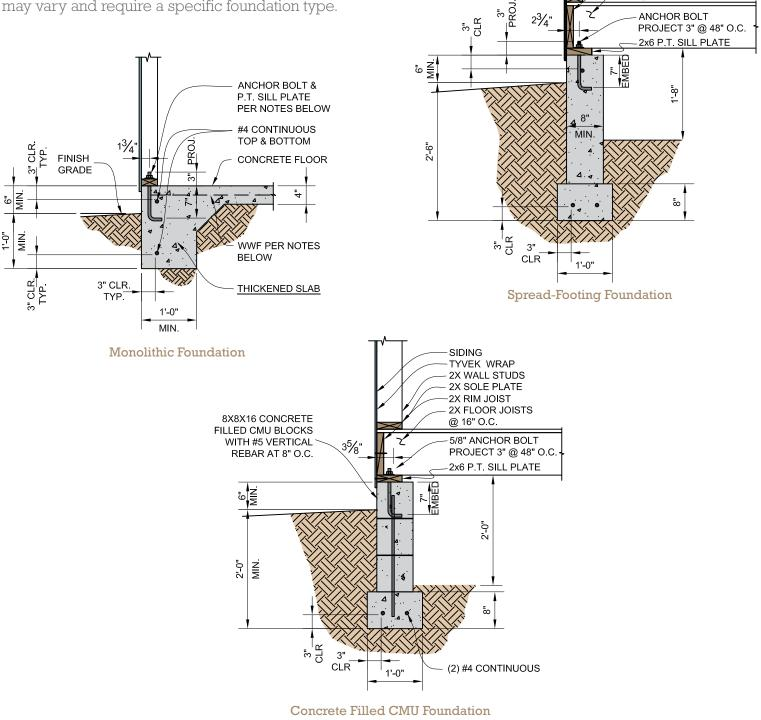
TYVEK WRAP

2x RIM JOIST 2x FLOOR JOISTS

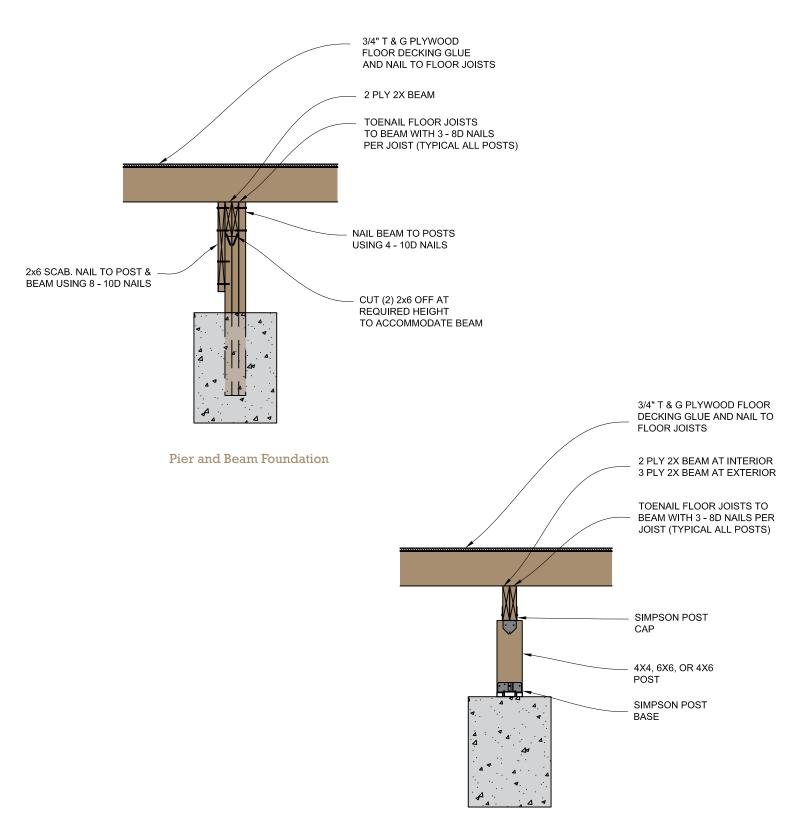
@ 16" O.C.

2x WALL STUDS 2x SOLE PLATE

A reinforced concrete foundation is required for all TUFF SHED Cabin Shell Series buildings. Foundations are sold separately. Here are several types of reinforced concrete foundations. Local building codes may vary and require a specific foundation type.







Pier and Beam Foundation



Cabin Shells Garages and Storage Buildings

Add a matching TUFF SHED structure for your vehicles and gear.











